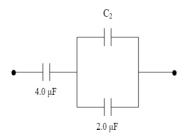
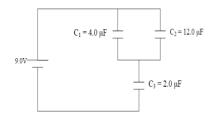
Old Exam. Questions Chapter 25

T071:

Q1. The three capacitors in the figure 1 have an equivalent capacitance of 2.77 μ F. What is C₂? (Ans: 7 μ F).



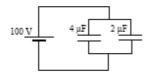
- **Q2.** When the potential difference across a 5 μ F capacitor is increased by 2 V, the energy stored increases by 10 %. What was the original potential difference? (Ans: 40 V).
- **Q3.** What is the charge on C3 in the figure 2? (Ans: $16 \mu C$).



Q4. A parallel-plate capacitor is completely filled with a dielectric of dielectric constant 6, has a capacitance of 50 pF. If the plate separation is 0.1 mm, find the plate area. (Ans: 0.94 cm²)

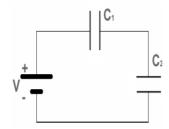
T062:

Q14. How much energy is stored in the combination of capacitors shown figure (5)?(Ans: 0.03 mJ)

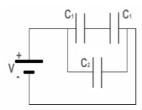


Q15. Consider three identical capacitors. Their equivalent capacitance when connected in parallel is C_p , and their equivalent capacitance when connected in series is C_s . Which of the following statements is **CORRECT**? (C_p =9 C_s)

Q16. Two parallel-plate capacitors are connected in series to a battery as shown in figure (6). A dielectric is inserted in capacitor C_1 . (The charge on C_2 increases)



Q17.: Figure (7) shows three capacitors connected to a battery of voltage V = 6 Volts. The charges on the capacitors are known to be $Q_1 = 24 \mu C$ for C_1 and $Q_2 = 96 \mu C$ for C_2 . What are the values of the capacitances C_1 and C_2 ? (Ans: C1=8 μ F, C2= 16 μ F)



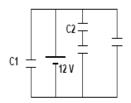
T061:

Q#15. A parallel plate capacitor has square shaped plates with an area = 4.1×10^{-3} m² and 1.6×10^{-3} m separation. What charge will appear on the plates of such capacitor if a potential difference of 80 V is applied? (**Ans:** 1.8×10^{-9} C)

Q#16. An air filled parallel-plate capacitor has a capacitance of 3.0×10^{-12} F. The plate separation is then doubled and a wax dielectric is inserted, completely filling the space between the plates. As a result the, capacitance becomes 7.5×10^{-12} F. The dielectric constant of the wax is: (**Ans: 3**)

Q#15. A parallel plate capacitor has square shaped plates with an area = 4.1×10^{-3} m² and 1.6×10^{-3} m separation. What charge will appear on the plates of such capacitor if a potential difference of 80 V is applied? (**Ans:1.8**×10⁻⁹ **C**)

Q#17. A battery having potential difference V = 12 V and four capacitors, each having a capacitance of $12\mu F$, are connected as shown in the figure 1. What is the charge on C2? (Ans: 72μ C)



Q#18. Consider the combination of capacitors as shown in the Figure 2. The energy stored in the 8.0 μ F capacitor is 0.40 J. The energy stored in the 5.0 μ F capacitor is: (**Ans: 0.25 J**)

