# King Fahd University of Petroleum & Minerals Computer Engineering Dept

**CSE 642 - Computer Systems Performance** 

**Term 041** 

Dr. Ashraf S. Hasan Mahmoud

Rm 22-148-3

Ext. 1724

Email: ashraf@ccse.kfupm.edu.sa

0/5/2004 Dr. Ashraf S. Hasan Mahmoud

#### Random/Stochastic Processes

• Consider a random experiment specified by the outcomes  $\zeta$  from some sample space S, by the events defined on S, and by the probabilities on these events. Suppose that every outcome  $\zeta \in S$ , we assign a function of time according to some rule:

$$X(t, \zeta) = t \in I$$

The graph of  $X(t,\zeta)$  versus t, for  $\zeta$  fixed, is call a **REALIZATION** or **sample path** of the random process

A stochastic process is said to be discrete-time if the index set I is a countable set

10/5/2004

Dr. Ashraf S. Hasan Mahmoud

### Random/Stochastic Processes - cont'd

- For each fixed t<sub>k</sub> from the index set I, X(t<sub>k</sub>, ζ) is a random variable
- {X(t, ζ), t ∈ I} forms an indexed family of random variables → a random or stochastic process

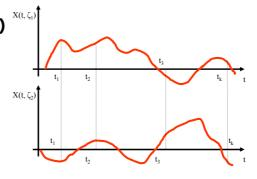


 Figure shows two realizations of a random process

10/5/2004

Dr. Ashraf S. Hasan Mahmoud

3

### Random/Stochastic Processes - cont'd

- A stochastic process is said to be discrete-time if the index set I is a countable set
- Continuous-time stochastic process is one in which I is continuous

10/5/2004

Dr. Ashraf S. Hasan Mahmoud

# **Example 1: Discrete Random Process**

 Let ζ be a number selected at random from the interval S =[0,1], and let b1, b2, ... be the binary expansion of ζ:

$$\zeta = \sum_{i=1}^{\infty} b_i 2^{-i}$$

Define the discrete-time random process  $X(n, \zeta)$  by

$$X(n, \zeta) = b_n$$
 for  $n = 1, 2, ...$ 

10/5/2004

Dr. Ashraf S. Hasan Mahmoud

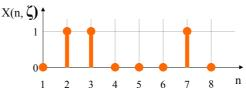
5

### Example 1: cont'd

Realizations of the random process

$$X(n, \zeta) = b_n$$
 for  $n = 1, 2, ...$ 

For 
$$\zeta = 2^{-2} + 2^{-3} + 2^{-7}$$
  
= 0.3828125



For any  $\zeta$ , you can produce a realization of  $X(n, \zeta)$ 

10/5/2004

Dr. Ashraf S. Hasan Mahmoud

# **Example 2: Discrete Random Process**

 <u>Problem</u>: For the random process defined in the previous example, compute

$$P(X(1,\zeta) = 0)$$
 and  $P(X(1,\zeta) = 0$  and  $X(2,\zeta) = 1)$ 

Solution:

$$P(X(1,\zeta) = 0) = P(0 \le \zeta \le 1/2) = 1/2$$

$$P(X(1,\zeta) = 0 \text{ AND } X(2,\zeta) = 1) = P(1/4 \le \zeta \le 1/2) = 1/4$$

10/5/2004

Dr. Ashraf S. Hasan Mahmoud

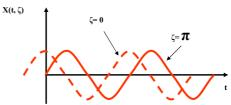
-

# **Example 3: Continuous Random Process**

• Let  $\zeta$  be a number selected at random from the interval  $S = [-\pi, \pi]$ . Define the continuous-time random process  $X(t, \zeta)$  by

$$X(t, \zeta) = \cos(2nt + \zeta) - \infty < t < \infty$$

The realizations of  $X(t, , \zeta)$  are time-shifted versions of  $cos(2\pi t)$ 



10/5/2004

Dr. Ashraf S. Hasan Mahmoud

#### **Example 4: Continuous Random Process**

- <u>Problem</u>: find the pdf of  $X_0 = X(t_0, \zeta)$  in the previous example.
- Solution: For all values of to,  $X_0 = \cos(\theta)$ where  $\theta$  is a uniform r.v.  $\in$  [- $\pi$ + $\pi$ t<sub>0</sub>,  $\pi$ + $\pi$ t<sub>0</sub>]

Therefore, using the techniques we learned (functions of random variables), it can be shown that the pdf of X0 is given

$$f_{X(t_0)}(x) = \frac{1}{\pi \sqrt{1 - x^2}} \quad |x| < 1$$

In general  $f_{X(t0)}(x)$  is a function of  $t_0$ 

10/5/2004

Dr. Ashraf S. Hasan Mahmoud

### **Specifying A Random Process -**Joint Distribution of Time Samples

• Let  $X_1, X_2, ..., X_k$  be the k random variables obtained by sampling the random process  $X(t, \zeta)$ at the times  $t_1, t_2, ..., t_k$ :

- $X_1=X(t_1, \zeta), X_2=X(t_2, \zeta), ..., X_k=X(t_k, \zeta)$   $\rightarrow (X_1, X_2, ..., X_k)$  vector of random variables
- A stochastic process is specified by the collection of kth order join cumulative distribution function:

$$F_{x_1,...,x_k}(x_1, x_2, ..., x_k) = P(X_1 \le x_1, X_2 \le x_2, ..., X_k \le x_k)$$

for any k and any choice of sampling instants t<sub>1</sub>, t<sub>2</sub>, ..., t<sub>k</sub>.

10/5/2004

Dr. Ashraf S. Hasan Mahmoud

### **Specifying A Random Process - Joint Distribution of Time Samples - cont'd**

If the stochastic process is discrete-valued.
 The a collection of probability mass functions is used to specify the stochastic process:

$$p_{X_1,...,X_k}(x_1, x_2, ..., x_k) = P(X_1 = x_1, X_2 = x_2, ..., X_k = x_k)$$

10/5/2004

Dr. Ashraf S. Hasan Mahmoud

11

#### **Example 5:**

• Let Xn be a sequence of iid Bernoulli random variables with  $p = \frac{1}{2}$ . The joint pmf for any k time samples is then

$$P(X_1=x_1,X_2=x_2,...,X_k=x_k) = 2^{-k} x_i \in \{0,1\} \forall I$$

This process is equivalent to that described in Example 1.

10/5/2004

Dr. Ashraf S. Hasan Mahmoud

# **Moments of Random Process Time Samples**

- Partially specify the random process
- Mean, m<sub>x</sub>(t)

$$m_X(t) = E[X(t)] = \int_{-\infty}^{\infty} x f_{X(t)}(x) dx$$

 Autocorrelation (joint moment of X(t<sub>1</sub>) and X(t<sub>2</sub>)):

$$R_X(t_1, t_2) = E[X(t_1)X(t_2)] = \int_{-\infty-\infty}^{\infty} xy f_{X(t_2)X(t_2)}(x, y) dx dy$$

Autocovariance of X(t<sub>1</sub>) and X(t<sub>2</sub>)

10/5/2004

Dr. Ashraf S. Hasan Mahmoud

13

# Moments of Random Process Time Samples - cont'd

Autocovariance of X(t<sub>1</sub>) and X(t<sub>2</sub>)

$$C_X(t_1, t_2) = E[(X(t_1) - m_X(t_1))(X(t_2) - m_X(t_2))]$$

Correlation coefficient of X(t):

$$\rho_{X}(t_{1},t_{2}) = \frac{C_{X}(t_{1},t_{2})}{\sqrt{C_{X}(t_{1},t_{1})}\sqrt{C_{X}(t_{2},t_{2})}}$$

it can be shown that:

$$C_X(t_1,t_2) = R_X(t_1,t_2) - m_X(t_1)m_X(t_2)$$

$$Var[X(t)] = C_X(t,t)$$

10/5/2004

Dr. Ashraf S. Hasan Mahmoud

### Example 6:

• Let  $X(t) = cos(\omega t + \theta)$  — where  $\theta$  is uniformly distributed in the interval (- $\pi$ , $\pi$ ). Find  $m_X(t)$  and  $C_X(t_1,t_2)$ .

10/5/2004

Dr. Ashraf S. Hasan Mahmoud

15

### Example 6: cont'd

Solution: 
$$m_{X}(t) = E[\cos(\omega t + \theta)]$$

$$= \frac{1}{2\pi} \int_{-\pi}^{\pi} \cos(\omega t + x) dx$$

$$= 0$$

$$C_{X}(t_{1}, t_{2}) = E[\cos(\omega t_{1} + \theta)\cos(\omega t_{2} + \theta)]$$

$$= \frac{1}{2\pi} \int_{-\pi}^{\pi} \cos(\omega t_{1} + x)\cos(\omega t_{2} + x) dx$$

$$= \frac{1}{2\pi} \int_{-\pi}^{\pi} \cos(\omega t_{1} + x)\cos(\omega t_{2} + x) dx$$

 $= \frac{1}{2\pi} \int_{-\pi}^{\pi} \frac{1}{2} \{ \cos(\omega(t_1 - t_2)) + \cos(\omega(t_1 + t_2) + 2x) \} dx$  $= \frac{1}{2} \cos(\omega(t_1 - t_2))$ 

note that  $C_X(t_1,t_2)$  does NOT depend on  $t_1$  and  $t_2$  but on  $|t_1-t_2|$ 

10/5/2004

Dr. Ashraf S. Hasan Mahmoud

### **Examples of Discrete-Time Random Processes - iid Random Processes**

Let  $X_n$  be a discrete-time random process consisting of sequence of iid random variables with common CDF  $F_X(x)$ , mean m, and variance  $\sigma^2$ . The joint CDF for any time instants  $n_1$ ,  $n_2$ , ...,  $n_k$  is given by

$$\begin{array}{l} \mathsf{F}_{\mathsf{X}1}, ..., \mathsf{X}_{\mathsf{k}}(\mathsf{x}_1, \, \mathsf{x}_2, \, ..., \, \mathsf{x}_{\mathsf{k}}) = \mathsf{P}(\mathsf{X}_1 {\leq} \mathsf{x}_1, \mathsf{X}_2 {\leq} \mathsf{x}_2, \, ..., \, \mathsf{X}_{\mathsf{k}} {\leq} \mathsf{x}_{\mathsf{k}}) \\ = \mathsf{F}_{\mathsf{X}}(\mathsf{x}_1) \, \mathsf{F}_{\mathsf{X}}(\mathsf{x}_2) \, ... \, \mathsf{F}_{\mathsf{X}}(\mathsf{x}_{\mathsf{k}}) \end{array}$$

Note we used  $X_i$  to denote  $X_{n-i}$  for simplicity.

Furthermore,

$$m_X(n) = E[X_n] = m \quad \forall n$$

You can show that

$$C_X(n_1, n_2) = \sigma^2 \delta(n_1-n_2)$$

where

$$\delta(v) = 1 \text{ if } v = 0$$
$$= 0 \quad v \neq 0$$

In the same fashion,  $R_X(n_1, n_2) = \sigma^2 \delta(n_1-n_2) + m^2$ 

10/5/2004

Dr. Ashraf S. Hasan Mahmoud

17

#### **Example 7: Bernoulli Random Process**

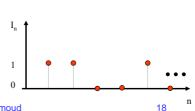
**Let I<sub>n</sub> be sequence of iid Bernoulli random** variables. In is then an iid random process taking on values from the set {0,1}

$$m_I(n) = p$$
,  $Var[I_n] = p(1-p)$ 

P(1001 sequence)

$$= P(I_1=1, I_2=0, I_3=0, I_4=1)$$
  
=  $P(I_1=1)P(I_2=0)P(I_3=0)P(I_4=1)$ 

$$= p^2(1-p)^2$$



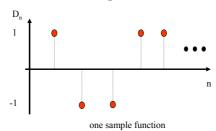
10/5/2004

Dr. Ashraf S. Hasan Mahmoud

### **Example 8:**

 Let D<sub>n</sub> be define as 2I<sub>n</sub> – 1 where I<sub>n</sub> is the Bernoulli random process. Clearly

$$D_n = 1$$
 if  $I_n = 1$   
-1 if  $I_n = 0$ 



$$m_D(n) = E[D_n] = E[2I_n-1] = 2E[I_n]-1 = 2p-1$$
  
 $Var[D_n] = Var[2I_n-1] = 2^2Var[I_n] = 4p(1-p)$ 

10/5/2004

Dr. Ashraf S. Hasan Mahmoud

19

#### **Sum Processes**

Let S<sub>n</sub> = X<sub>1</sub> + X<sub>2</sub> + ... + X<sub>n</sub>, n = 1, 2, ...
 = S<sub>n</sub> + X<sub>n</sub>

where

$$S_0 = 0$$

X<sub>1</sub>, X<sub>2</sub>, ..., X<sub>n</sub> are iid random variables

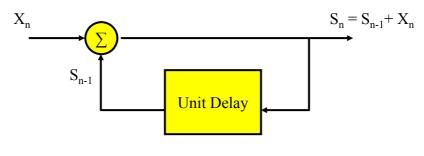
- S<sub>n</sub> is a sum process
- PDF or pmf for S<sub>n</sub> is found using the convolution or characteristic equation methods
- Note: S<sub>n</sub> depends in the past, S<sub>1</sub>, S<sub>2</sub>, ..., S<sub>n-1</sub>,
   ONLY through S<sub>n-1</sub>. i.e. S<sub>n</sub> is independent of the past when S<sub>n-1</sub> is known!!

10/5/2004

Dr. Ashraf S. Hasan Mahmoud

### **Sum Processes Generation**

The sum process can be generated as follows:



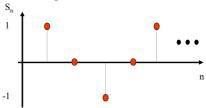
10/5/2004 Dr. Ashraf S. Hasan Mahmoud 21

### **Example 9: One-Dimensional Random Walk**

- Let D<sub>n</sub> be the iid process of ±1 random variables defined in previous example. Let S<sub>n</sub> be the corresponding sum process
- The pmf of S<sub>n</sub> is given by

$$P(S_n = 2k - n) = \binom{n}{k} p^k (1 - p)^{n-k}$$

for  $k \in \{0,1,...,n\}$ 



10/5/2004

Dr. Ashraf S. Hasan Mahmoud

### **Characteristics of Sum Processes** of iid Random Variables

Independent Increments

 $S_{n1}$ -  $S_{n2}$  and  $S_{n2}$ - $S_{n3}$  are independent random variables

Stationary increments

$$P(S_{n1} - S_{n2} = y) = P(S_{n1-n2} = y)$$

10/5/2004

Dr. Ashraf S. Hasan Mahmoud

23

### **Examples Of Continuous-Time Random Processes - Poisson Process**

- Assume events (e.g. arrivals) occur at rate of λ events per second. Let N(t) be the number of occurrences in the interval [0,t]
  - → N(t) is non-decreasing integer-valued continuous-time random process

pmf for N(t) is given by

$$P(N(t) = k) = \frac{(\lambda t)^k}{k!} e^{-\lambda t}$$

for k=0,1, ...

Since the second second

Dr. Ashraf S. Hasan Mahmoud

10/5/2004

### **Examples Of Continuous-Time Random Processes - Poisson Process - cont'd**

- Independent increments
- Stationary increments the distribution for the number of event occurrences in ANY interval of length t is given by the previous pmf.

Example:  $P(N(t_1)=i, N(t_2)=j]$ 

10/5/2004 Dr. Ashraf S. Hasan Mahmoud

### **Example 10: Poisson Process**

- Problem: Find P(N(t<sub>1</sub>)=i, N(t<sub>2</sub>)=j] where N(t) is a Poisson process.
- Solution:

10/5/2004

Dr. Ashraf S. Hasan Mahmoud

26

### **Example 11: Poisson Process**

- Problem: N(t) is a Poisson process Show that T, the time between event occurrences is exponentially distributed
- Solution: pmf of N(t) is given by

$$P(N(t)=k) = \frac{(\lambda t)^k}{k!} e^{-\lambda t} \qquad k = 0,1,...$$

P(T > t) = P(no events in t seconds)=  $e^{-\lambda t}$ 

Therefore,  $P(T \le t) = F_T(t) = 1 - e^{-\lambda t} - i.e. T$  is exponentially distributed with mean  $1/\lambda$ 

10/5/2004

Dr. Ashraf S. Hasan Mahmoud

27

### **Stationary Random Processes**

- Nature of randomness observed in the process does not change with time
- A discrete-time or continuous-time random process X(t) is stationary if the joint distribution of any set of sample does not depend on the placement of the time origin:
- Joints CDF of  $X(t_1)$ ,  $X(t_2)$ , ...,  $X(t_k)$  is the same as joint CDF of  $X(t_1+\tau)$ ,  $X(t_2+\tau)$ , ...,  $X(t_k+\tau)$ , i.e.

$$F_{X(t_1),X(t_2),...,X(t_k)}(x_1,x_1,...,x_k) = F_{X(t_1+\tau),X(t_2+\tau),...,X(t_k+\tau)}(x_1,x_1,...,x_k)$$

for all  $\tau$  and all k

10/5/2004

Dr. Ashraf S. Hasan Mahmoud

### Stationary Random Processes - cont'd

 First order CDF of a stationary random process must be independent of time since

$$F_{X(t_1)}(x) = F_{X(t_1+\tau)}(x) = F_X(x) \quad \forall t, \tau$$

→ mean and variance are independent of time, i.e.

$$m_X(t) = E[X(t)] = m \quad \forall t$$

$$Var[X(t)] = E[(X(t) - m)^2] = \sigma^2 \quad \forall t$$

10/5/2004

Dr. Ashraf S. Hasan Mahmoud

29

### Stationary Random Processes - cont'd

 Second order CDF of a stationary random process depends only on the time difference between the samples

$$F_{X(t_1),X(t_2)}(x_1,x_2) = F_{X(0),X(t_2-t_1)}(x_1,x_2) \quad \forall t$$

ightharpoonup R<sub>X</sub>(t<sub>1</sub>,t<sub>2</sub>) and C<sub>X</sub>(t<sub>1</sub>,t<sub>2</sub>) are depend only on t<sub>2</sub>-t<sub>1</sub>, i.e.

$$R_X(t_1,t_2) = R_X(t_2 - t_1) \qquad \forall t_1,t_2$$

$$C_X(t_1,t_2) = C_X(t_2-t_1) \qquad \forall t_1,t_2$$

10/5/2004

Dr. Ashraf S. Hasan Mahmoud

# **Example: Stationary Random Processes**

<u>Problem</u>: Is the sum process a discrete-time stationary process?

Solution: The sum process is defined by

$$S_n = X_1 + X_2 + ... + X_n$$
,  $n = 1, 2, ...$ 

The process mean and variance are given by

$$m_s(n) = nm$$
 and  $Var[S_n] = n \sigma^2$ 

where m and  $\sigma^2$  are the mean and variance of  $X_n$ .

It can be noticed that the mean and variance of the process are not constant, but rather increase linearly with the time index n.

→ The sum process is NOT stationary

10/5/2004 Dr. Ashraf S. Hasan Mahmoud

31

# **Wide-Sense Stationary Random Processes**

 In many situations we can not determine whether a random process is stationary, but we can determine whether the mean is a constant:

$$m_X(t) = m$$
 for all t

And whether the autocovariance (or autocorrelation) is a function of t1-t2 only:

$$C_X(t_1,t_2) = C_X(t_1-t_2)$$

→ X(t) is a wide-sense stationary (WSS) process

10/5/2004

Dr. Ashraf S. Hasan Mahmoud

### **Example: Wide-Sense Stationary Random Processes**

Problem: Let X<sub>n</sub> consist of two interleaved sequences of independent random variables. For n even, X<sub>n</sub> assumes the values of ±1 with probability ½; for n odd, X<sub>n</sub> assumes the values 1/3 and -3 with probabilities 9/10 and 1/10, respectively.

Is X<sub>n</sub> stationary?

10/5/2004

Dr. Ashraf S. Hasan Mahmoud

33

### **Example: Wide-Sense Stationary Random Processes**

Solution:

Xn is not stationary since pmf depends on the time index n  $E[X_n] = +1/2 - 1/2 = 0$  for n even = 1/3X9/10 - 3X1/10 = 0 for n odd

therefore

 $E[X_n] = 0$  for all n

One can also show that

 $E[X_n^2] = 1$  for all n

Therefore,  $C_X(i,j) = E[X_i]E[X_j] = 0$  for  $i \neq j$  $E[X_i^2] = 1$  for i = j

clearly  $\mathbf{X}_{\mathbf{n}}$  is a wide-sense stationary process

10/5/2004

Dr. Ashraf S. Hasan Mahmoud

### **Time Averages Versus Ensample Average**

• Ensample average:

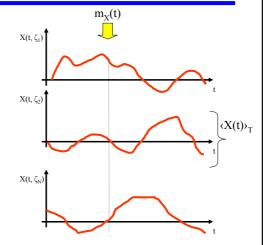
$$\hat{m}_X(t) = \frac{1}{N} \sum_{i=1}^{N} X(t, \zeta_i)$$

note the experiment is run N times (N realizations), and the expectations is approximated by the arithmetic average given above

Time average:

$$\langle X(t)\rangle_T = \frac{1}{2T} \int_{-T}^T X(t,s)dt$$

Using one realization



10/5/2004

Dr. Ashraf S. Hasan Mahmoud

35

### **Ergodic Processes**

 For Ergodic Processes time average converges to the expected mean of the random process

10/5/2004

Dr. Ashraf S. Hasan Mahmoud

### **Markov Process**

- A random process X(t) is a Markov Process if the future of the process given the present is independent of the past.
- For arbitrary times: t<sub>1</sub><t<sub>2</sub><...<t<sub>k</sub><t<sub>k+1</sub>

$$\begin{aligned} & \text{Prob}[X(t_{k+1}) = x_{k+1}/X(t_k) = x_{k'} ..., X(t_1) = x_1] \\ & = & \text{Prob}[X(t_{k+1}) = x_{k+1}/X(t_k) = x_k] \end{aligned}$$

Or (for discrete-valued)

Prob[a
$$<$$
X(t<sub>k+1</sub>) $\le$ b/X(t<sub>k</sub>)=x<sub>k'</sub> ..., X(t<sub>1</sub>)=x<sub>1</sub>]  
= Prob[a $<$ X(t<sub>k+1</sub>) $\le$ b/X(t<sub>k</sub>)=x<sub>k</sub>]

**Markov Property** 

 $Markov \equiv Memoryless$ 

10/5/2004

Dr. Ashraf S. Hasan Mahmoud

37

#### **Markov Chain**

- An integer-valued Markov random process is called a Markov Chain
- The joint pmf for k+1 arbitrary time instances is given by:

Prob[
$$X(t_{k+1}) = x_{k+1}$$
,  $X(t_k) = x_k$ , ...,  $X(t_1) = x_1$ ]

= Prob[ $X(t_{k+1}) = x_{k+1}/X(t_k) = x_k$ ]  $\times$ 
Prob[ $X(t_k) = x_k/X(t_{k-1}) = x_{k-1}$ ]  $\times$ 
...
Prob[ $X(t_2) = x_2/X(t_1) = x_1$ ]  $\times$ 
Prob[ $X(t_1) = x_1$ ]

 $\leftarrow$  pmf of the initial time

10/5/2004

Dr. Ashraf S. Hasan Mahmoud

#### **Discrete-Time Markov Chains**

 Let X<sub>n</sub> be a discrete-time integer values Markov Chain that starts at n = 0 with pmf

$$p_i(0) = Prob[X_0 = j] \quad j=0,1,2,...$$

$$\begin{aligned} & \text{Prob}[X_{n} = i_{n'} \ X_{n-1} = i_{n-1}, ..., X_{0} = i_{0}] \\ & = & \text{Prob}[X_{n} = i_{n} / \ X_{n-1} = i_{n-1}] \ X \\ & & \text{Prob}[X_{n-1} = i_{n-1} / \ X_{n-2} = i_{n-2}] \ X \end{aligned}$$

....

$$Prob[X_1=i_1/X_0=i_0] \times Prob[X_0=i_0]$$

Same as the previous slide but for discrete-time

10/5/2004

Dr. Ashraf S. Hasan Mahmoud

39

# Discrete-Time Markov Chains - cont'd (2)

 Assume the one-step state transition probabilities are fixed and do not change with time:

$$Prob[X_{n+1}=j/X_n=i] = p_{ij}$$
 for all n

- → X<sub>n</sub> is said to be homogeneous in time
- The joint pmf for X<sub>n</sub>, X<sub>n-1</sub>, ..., X<sub>1</sub>,X<sub>0</sub> is then given by

$$\begin{split} & P[\,X_{_{n}} = i_{_{n}}, X_{_{n-1}} = i_{_{n-1}}, ..., X_{_{0}} = i_{_{0}}\,] \\ &= p_{_{i_{_{n-1}},i_{_{n}}}} \times p_{_{i_{_{n-2}},i_{_{n-1}}}} \times ... \times p_{_{i_{_{0}},i_{_{1}}}} \times p_{_{i_{_{0}}}}(0) \\ & \xrightarrow{\text{Dr. Ashraf S. Hasan Mahmoud}} \end{split}$$

10/5/2004

### **Discrete-Time Markov Chains** cont'd (3)

Thus  $X_n$  is completely specified by the initial pmf p<sub>i</sub>(0) and the matrix of one-step transition probabilities P:

i.e. rows of P add to UNITY

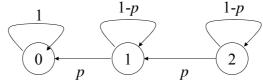
$$P = \begin{bmatrix} p_{00} & p_{01} & p_{02} & \dots \\ p_{10} & p_{11} & p_{12} & \dots \\ \vdots & \vdots & \ddots & \vdots \\ p_{i0} & p_{i1} & p_{i2} & \dots \\ \vdots & \vdots & \ddots & \vdots \end{bmatrix}$$

$$1 = \sum_{\substack{j \text{ Dr. Ashraf S. Hasan Mahmoud}}} P[X_{n+1} = j / X_n = i] = \sum_{j} p_{ij}$$

10/5/2004

#### **Example 6: two-state Markov Chain**

- On day 0 a house has two new light bulbs in reserve. The probability that the house will need a single new light bulb during day n is p and the probability that it will not need any is q = 1-p. Let Yn be the number of new light bulbs left in house at the end of day n.
- Yn is a Markov chain with state transition probability as shown



10/5/2004

Dr. Ashraf S. Hasan Mahmoud

### Example 6: two-state Markov Chain - cont'd

The state transition matrix P is given by

$$Y_{n} = 0 \quad 1 \quad 2$$

$$P = \begin{bmatrix} 1 & 0 & 0 \\ p & q & 0 \\ 0 & p & q \end{bmatrix}$$

10/5/2004

Dr. Ashraf S. Hasan Mahmoud

43

### **The n-step Transition Probabilities**

 Let P(n) = {p<sub>ij</sub>(n)} be the matrix of n-step transition probabilities, where

$$p_{ij}(n) = Prob[X_{n+k} = j / X_k = i]$$
  $n \ge 0$ ;  $i,j \ge 0$ 

#### Note:

 $Prob[X_{n+k} = j / X_k = i] = Prob[X_n = j / X_0 = i]$  for all n – why? Transition probabilities do not depend on time (homogeneous)

It can be shown that:

 $P(n) = {p_{ij}(n)} = P^n - \text{where P is the 1-step}$ transition probability matrix

10/5/2004

Dr. Ashraf S. Hasan Mahmoud

#### The State Probabilities

 It can be shown that the state pmf at time n is obtained by multiplying the initial state pmf, p(0), by the n-step transition matrix, P(n), in other words

$$p(n) = p(0) P(n)$$
  
=  $p(0) P^n$ 

Make a distinction between small p and capital P!

10/5/2004

Dr. Ashraf S. Hasan Mahmoud

45

### Example 7:

Consider the problem given in Example 6

 find the n-step transition matrix and
 compute the state pmf p(n)

10/5/2004

Dr. Ashraf S. Hasan Mahmoud

### Example 7: cont'd

Answer: The n-step transition matrix can be found by multiplying P (the 1-step transition matrix) by itself n times or alternatively we can use:

 $p_{22}(n) = Prob[no new light bulbs needed in n days] = q^n$ 

 $p_{21}(n) = Prob[1 light bulb needed in n days] = n p q^{n-1}$ 

 $p_{20}(n) = Prob[2 light bulbs needed in n days]$ 

 $= 1 - p_{22}(n) - p_{21}(n)$ 

 $p_{10}(n) = Prob[the one light bulb is not needed in n days] = 1 - q^n$ 

 $p_{11}(n) = Prob[$  the one light bulb is not needed in n days $] = q^n$ 

 $p_{12}(n)=0$ 

 $p_{00}(n) = 1$ 

 $p_{01}(n)=0$ 

 $p_{02}(n)=0$ 

10/5/2004

Dr. Ashraf S. Hasan Mahmoud

47

### Example 7: cont'd

Therefore, the n-step transition matrix is given by

$$P^{n} = \begin{bmatrix} 1 & 0 & 0 \\ 1 - q^{n} & q^{n} & 0 \\ 1 - q^{n} - npq^{n} & npq^{n} & q^{n} \end{bmatrix}$$

10/5/2004

Dr. Ashraf S. Hasan Mahmoud

### Example 7: cont'd

- Notes:
  - For all transition matrices, sum of any row SHOULD equal to ONE
  - For  $q = 1-p < 1 \rightarrow as n \rightarrow \infty$ , then  $P^n$  limit is

$$\lim_{n \to \infty} P^n \to \begin{bmatrix} 1 & 0 & 0 \\ 1 & 0 & 0 \\ 1 & 0 & 0 \end{bmatrix}$$

10/5/2004

Dr. Ashraf S. Hasan Mahmoud

49

### Example 7: cont'd

 Therefore, if we start with 2 light bulbs, then the state pmf p(n) approaches

$$p(n) = p(0) P^{n}$$

$$p(n) \to \begin{bmatrix} 0 & 0 & 1 \\ 1 & 0 & 0 \\ 1 & 0 & 0 \end{bmatrix} = \begin{bmatrix} 1 & 0 & 0 \\ 1 & 0 & 0 \end{bmatrix}$$

Meaning – if n approaches  $\infty$ , then it is almost certain we will end up in the 0 (no light bulbs) state

10/5/2004

Dr. Ashraf S. Hasan Mahmoud

### **Example 7: Absorbing State**

**Problem:** Consider the Markov chain depicted by the shown state diagram. Write the transition matrix. If the system is initially in state 1, find the state probability at the Nth step.

1

4

1/3

1/4

1/4

3/4

1/4

#### **Solution:**

10/5/2004

1/6 The single step transition matrix P is given by

$$P = \begin{bmatrix} 1/6 & 1/2 & 0 & 1/3 \\ 1/4 & 0 & 1/2 & 1/4 \\ 0 & 0 & 1 & 0 \\ 0 & 1/4 & 3/4 & 0 \end{bmatrix}$$

Dr. Ashraf S. Hasan Mahmoud

#### Example 7: Absorbing State - cont'd

#### **Solution:**

The state probabilities at the Nth step, p(n), are given by p(n-1)P

#### Matlab code:

```
Nth state probabilities:
clear all P = [1/6 1/2 0 1/3; ...
                                                        State 1 State 2 State 3 0.166667 0.500000 0.000000
                                                 Step
                                                                                           State 4
     1/4 0 1/2 1/4; ...
                                                         0.152778 0.166667 0.500000
                                                                                           0.180556
      0 0 1 0; ...
0 1/4 3/4 0];
                                                         0.041570
                                                                   0.056713 0.848958
                                                                                           0.052758
                                                         0.021107 0.033975 0.916884
P0 = [1 0 0 0];
N = 9;
                                                                                           0.028035
                                                        0.012011 0.017562 0.954897
                                                                                           0.015529
                                                      0.006392 0.009888 0.975325
0.003537 0.005295 0.986565
                                                                                          0.008394
State_Prob = zeros(N, 4);
                                                                                          0.004603
State_Prob(1,:) = P0;
for i=2:N
    State_Prob(i,:) = State_Prob(i-1,:) * P;
end
State_Prob
```

It can be shown that P(∞) = [0 0 1 0]

· State 3 is known as an absorbing state

10/5/2004

Dr. Ashraf S. Hasan Mahmoud

52

2

1/2

3/4

### **Concepts - Terms**

- Absorbing state
- Closed set
- Irreducible Markov Chain
- Recurrent state
- Aperiodic state
- Persistent state
- Transient state

See the textbook for formal definitions

10/5/2004

Dr. Ashraf S. Hasan Mahmoud

53

### **Steady State Probabilities**

• Some Markov chains settle into stationary behavior. As  $n \to \infty$ , the n-step transition matrix approaches a matrix in which all rows are equal to the same pmf, that is

$$p_{ij}(n) \rightarrow \pi_i$$

Therefore,

$$p_j(n) \Rightarrow \sum_i \pi_j p_i(0) = \pi_j$$

 $\pi_{j} = \sum_{i} p_{ij} \pi_{j}$ Or in matrix form

\_ \_ \_

$$\boldsymbol{\Pi} = \boldsymbol{\Pi} \; \boldsymbol{P} \; \; \boldsymbol{-} \; \text{where} \; \boldsymbol{\Pi} = \{\pi_j\}$$

In general the above formation has n-1 linearly independent equations — the additional equation required is provided by

10/5/2004

$$\sum_{i} \pi_{i} = 1$$
 or

Dr. Ashraf S. Hasan Mahmoud

### Steady State Probabilities - cont'd 2

- In other words: At steady state (n is very large) – the nth state pmf is the same as the n+1<sup>st</sup> state pmf
- Meaning the nth (n very large) state pmf is time invariant (steady state)

 $\Pi = \Pi P$ 

 $\Pi \rightarrow$  is the steady state pmf

P → is the 1-step transition matrix

10/5/2004

Dr. Ashraf S. Hasan Mahmoud

55

### Steady State Probabilities - cont'd 3

- Checking the dimensions:
- □ → is the steady state pmf of dimensions =1Xk assuming k states
  - =  $[\pi_1 \ \pi_2 \ \pi_3 \ \dots \ \pi_k]$  where  $\pi_i \ 1 \le i \le k$  is the steady state probability for being in state i
- P → is the 1-step transition matrix of dimensions k X k
  - =  $\{p_{ij}\}$  is the Probability of transitioning from state i to j

Recall that all rows of P sum to 1

10/5/2004

Dr. Ashraf S. Hasan Mahmoud

### **Example: 8**

Problem: A Markov model for packet speech assumes that if the nth packet contains silence then the probability of silence in the next packet is  $1-\alpha$  and the probability of speech activity is  $\alpha$ . Similarly if the nth packet contains speech activity, then the probability of speech activity in next packet is  $1-\beta$  and the probability of silence is  $\beta$ . Find the stationary state pmf.

10/5/2004

Dr. Ashraf S. Hasan Mahmoud

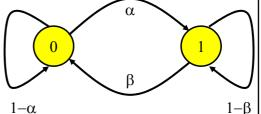
57

### Example: 8 - cont'd

**Answer: The state diagram is as shown:** 

The 1-step transition probability, P, is given by:

$$P = \begin{bmatrix} 1 - \alpha & \alpha \\ \beta & 1 - \beta \end{bmatrix}$$



State 0: silence State 1: speech

10/5/2004

Dr. Ashraf S. Hasan Mahmoud

### Example: 8 - cont'd 2

Answer: The steady state pmf  $\Pi = [\pi_0 \ \pi_1]$  can be solved for using

$$\Pi = \Pi P$$

Or

or
$$\begin{bmatrix} \pi_0 & \pi_1 \end{bmatrix} = \begin{bmatrix} \pi_0 & \pi_1 \end{bmatrix} \times \begin{bmatrix} 1 - \alpha & \alpha \\ \beta & 1 - \beta \end{bmatrix}$$
or
$$\pi_0 = (\mathbf{1} - \alpha) \pi_0 + \beta & \pi_1 \\ \pi_1 = \alpha & \pi_0 + (\mathbf{1} - \beta) \pi_1 \end{bmatrix}$$

In addition to the constraint that  $\pi_0 + \pi_1 = 1$ 

10/5/2004

Dr. Ashraf S. Hasan Mahmoud

59

### Example: 8 - cont'd 3

Answer: Therefore steady state pmf  $\Pi = [\pi_0 \ \pi_1]$  is given by:

$$\pi_0 = \beta / (\alpha + \beta)$$

$$\pi_1 = \alpha / (\alpha + \beta)$$

Note that sum of all  $\pi_i$ 's should equal to 1!! For  $\alpha = 1/10$ ,  $\beta = 1/5 \rightarrow \Pi = [2/3 \ 1/3]$ 

10/5/2004

Dr. Ashraf S. Hasan Mahmoud

### Example: 8 - cont'd 4

Answer: Alternatively, one can find a general form for  $P^n$  and take the limit as  $n \rightarrow \infty$ .

P<sup>n</sup> can be shown to be:

$$P^{n} = \frac{1}{\alpha + \beta} \begin{bmatrix} \beta & \alpha \\ \beta & \alpha \end{bmatrix} + \frac{(1 - \alpha - \beta)^{n}}{\alpha + \beta} \begin{bmatrix} \alpha & -\alpha \\ -\beta & \beta \end{bmatrix}$$

Which clearly approaches:

$$\lim_{n \to \infty} P^n = \frac{1}{\alpha + \beta} \begin{bmatrix} \beta & \alpha \\ \beta & \alpha \end{bmatrix}$$
Dr. Ashraf S. Hasan Mahmoud

10/5/2004

61

### Example: 8 - cont'd 5

Answer: If the initial state pmf is  $p_0(0)$  and  $p_1(0) = 1-p_0(0)$ 

Then the n<sup>th</sup> state pmf (n  $\rightarrow \infty$ ) is given by:

$$p(n)$$
 as  $n \rightarrow \infty = [p_0(0) \ 1 - p_0(0)] P^n$ 

$$= [\beta/(\alpha + \beta) \ \alpha/(\alpha + \beta)]$$

Same as the solution obtained using the 1step transition matrix!!

10/5/2004

Dr. Ashraf S. Hasan Mahmoud

### **Example 9:**

<u>Problem</u>: Assume the state diagram of Example 7 was modified as shown to eliminate the absorbing state. Find the steady state distribution of the chain.

#### **Solution:**

Using Matlab, p(n) = p(n-1), P remains  $\sim$  constant for n > 40. Therefore,

 $p(\infty) = [0.359 \ 0.223 \ 0.243 \ 0.175]$ 

 Nth state probability:
 State 1
 State 2
 State 3
 State 4

 33
 0.358561
 0.223111
 0.243027
 0.175301

 34
 0.358865
 0.223106
 0.243031
 0.175298

 35
 0.358865
 0.223107
 0.243027
 0.175298

 36
 0.358865
 0.223109
 0.243029
 0.175299

 37
 0.358866
 0.223107
 0.243028
 0.175299

 38
 0.358866
 0.223108
 0.243028
 0.175299

 40
 0.358866
 0.223108
 0.243028
 0.175299

 41
 0.358866
 0.223107
 0.243028
 0.175299

 42
 0.358866
 0.223108
 0.243028
 0.175299

10/5/2004

Dr. Ashraf S. Hasan Mahmoud

63

### Example 9: cont'd

#### Solution - cont'd:

Alternatively, one can solve the linear system

$$\Pi = \Pi P$$

To find that

$$p(\infty) = \pi$$
  
= [0.359 0.223 0.243 0.175]

A third alternative would be to compute  $P^{\infty}\text{,}$  which happens to be as shown. Then,

$$\mathbf{p}(\infty) = \mathbf{p}(\mathbf{0})\mathbf{P}^{\infty}$$
which leads to
$$P^{\infty} = \begin{bmatrix} 0.359 & 0.223 & 0.243 & 0.175 \\ 0.359 & 0.223 & 0.243 & 0.175 \\ 0.359 & 0.223 & 0.243 & 0.175 \\ 0.359 & 0.223 & 0.243 & 0.175 \end{bmatrix}$$

$$p(\infty) = \pi$$
  
= [0.359 0.223 0.243 0.175]

10/5/2004

Dr. Ashraf S. Hasan Mahmoud

### **Example 10: Multiplexer**

Problem: Data in the form of fixed-length packets arrive in slots on both of the input lines of a multiplexer. A slot contains a packet with probability p, independent of the arrivals during other slots or on the other line. The multiplexer transmits one packet per time slot and has the capacity to store two messages only. If no room for a packet is found, the packet is dropped.

- a) Draw the state diagram and define the matrix P
- b) Compute the throughput of the multiplexer for p = 0.3



10/5/2004

Dr. Ashraf S. Hasan Mahmoud

65

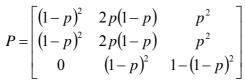
#### Example 10: Multiplexer - cont'd

Solution: In any slot time, the arrivals pmf is given by

P(j cells arrive) = 
$$(1-p)^2$$
 j=0  
2p(1-p) j=1  
p<sup>2</sup> j=2

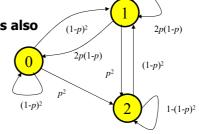
Let the state be the number of packets in the buffer, then the state diagram is shown in figure.

The corresponding transition matrix is also given below



10/5/2004

Dr. Ashraf S. Hasan Mahmoud



#### Example 10: Multiplexer - cont'd

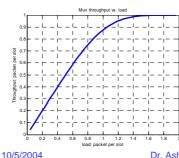
#### Solution-cont'd:

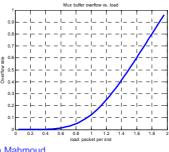
Load: average arrivals = 2p packets/slot

Throughput:  $n_1 + n_2$  (the MUX outputs one packet per slot as long as it exists in states 1 and 2)

Buffer overflow = Prob(two packet arrivals while in state 2) = Prob(two arrivals) X π<sub>2</sub> = *p*<sup>2</sup> п<sub>2</sub>

The graphs below show the relation of load versus —throughput and buffer overflow for the MUX





Dr. Ashraf S. Hasan Mahmoud

67

#### Example 10: Multiplexer - cont'd

#### Solution-cont'd:

The matlab code used for plotted previous results is shown below.

Make sure you understand the matrix formulation and the solution for the steady state probability vector n

```
clear all
clear all
Step = 0.02;
ArrivalProb = [Step:Step:1-Step];
A = zeros(4,3);
E = zeros(4,1);
E(4) = 1;
for i=1:length(ArrivalProb)
      r i=1:length(ArrivalProb)
p = ArrivalProb(i);
P = [(1-p)^2 2*p*(1-p) p^2; ...
(1-p)^2 2*p*(1-p) p^2; ...
0 (1-p)^2 1-(1-p)^2];
A(1:3,:) = (P - eye(3))';
A(4,:) = ones(1,3);
E(4) = 1;
SteadyStateP = A\E;
       % Prob(packet is lost) = Prob(2 arrivals) X
                                                                   Prob(being in state 2);
        DropProb(i) = p^2*SteadyStateP(3);
Throughput(i) = sum(SteadyStateP(2:3));
10/5/2004
```

% matlab code continued
figure(1),
h = plot(2\*ArrivalProb, Throughput);
set(h, 'LineWidth', 3);
title('Mux throughput vs. load');
ylabel('throughput: packet per slot');
xlabel('load: packet per slot'); xlabel('load: packet per slot',
grid
figure(2),
h = plot(2\*ArrivalProb, DropProb);
set(h, 'LineWidth', 3);
title('Mux buffer overflow vs. load');
ylabel('overflow rate');
xlabel('load: packet per slot');

Dr. Ashraf S. Hasan Mahmoud

### **References**

- Alberto Leon-Garcia, Probability and Random Processes for Electrical Engineering, Addison Wesley, 1989
- J. Hayes, T. Babu, Modeling and Analysis of Telecommunications Networks, Wiley 2004
- L. Kleinrock. Queueing Systems Volume
   I: Theory. Wiley, New York, 1975

10/5/2004

Dr. Ashraf S. Hasan Mahmoud