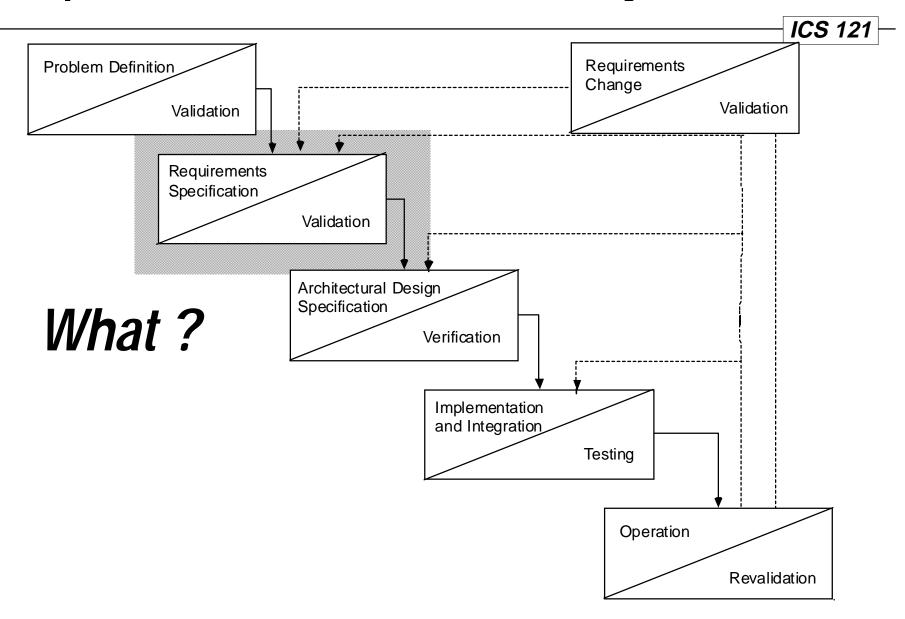
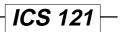
1

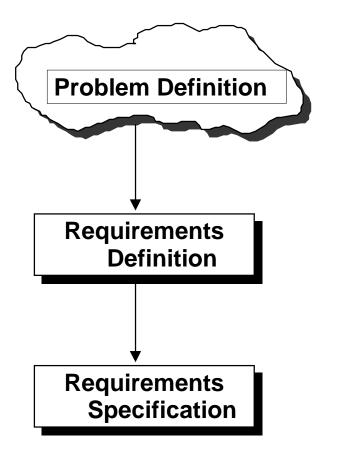
Requirements in the Software Lifecycle



Requirements Analysis and Specification







informal statement of need for system

natural language statement of what system is to provide

notational and/or formal description software system

Goals and Objectives

ICS 121 -

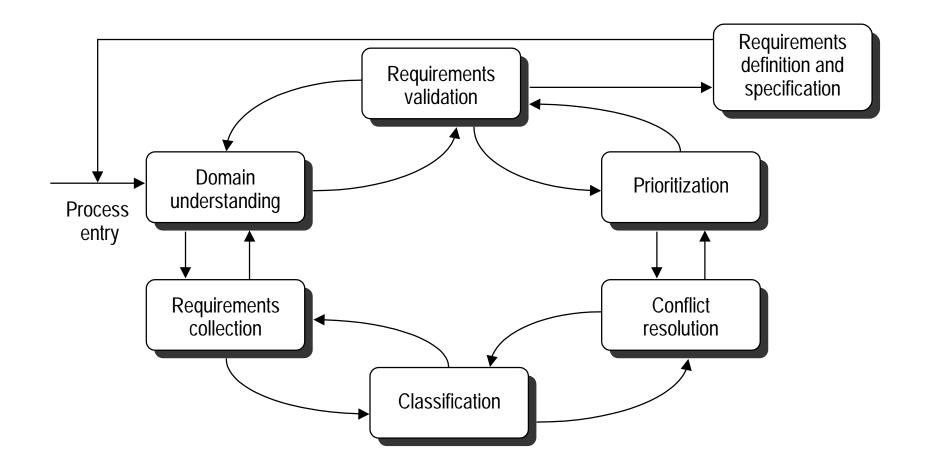
- Understand and specify requirements from customers' needs
- Document customers' needs before plunging into design
 - customer best knows what is wanted but usually doesn't know what can be achieved
- Determine functional requirements and non-functional constraints to meet needs
- Develop a contract between customer and developer
- Provide basis for definitive testing and verification

4

Goals and Objectives - 2

- Identify functional capabilities to be provided
- Identify desired responses to undesired events
- Identify non-functional and environmental constraints to be satisfied
- Avoid specifying how needs should be met
- Serve as guide to developers, testers, maintainers

Requirements Anlaysis Process



6

Products

- Refinement of customer needs
- Documentation of all requirements and constraints
 - functional
 - nonfunctional
- Lifecycle considerations
- Acceptance Test Plan

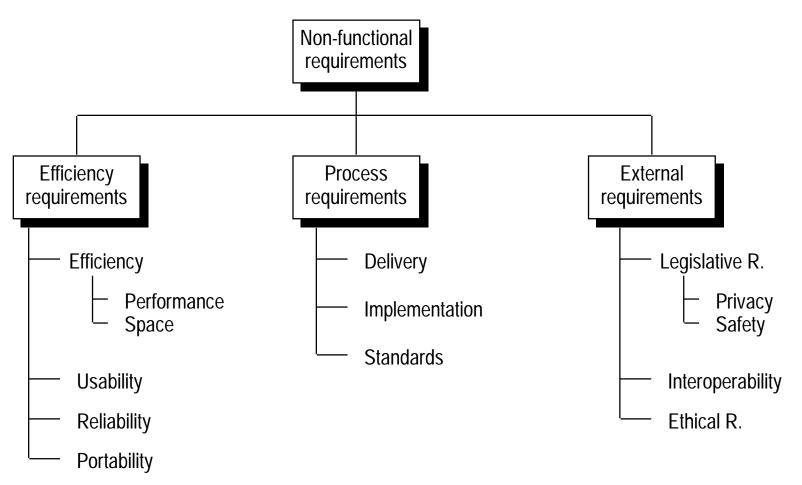
Should not begin a project without a

GOOD CONTRACT

that completely describes customer expectations

Non-Functional Requirements





Desirable Characteristics of a Requirements Specification



ICS 121

- Abstract (one model, many realizations)
- Complete (to the extent required)
- Consistent (no contradictions)
- Unambiguous (any system that satisfies it is acceptable)
- Precise (uniquely interpretable)
- Feasible (can be satisfied within constraints)
- Even (entire document at same level of detail)
- Modifiable (living document)
- Reference Tool (readable by customer, developer, maintainer)

Desirable Characteristics of a Requirements Specification - 2



- Appropriate (not more than is needed)
- Verifiable (testable)
- No implementation bias
 - premature details can unduly constrain designers
 - take users' point of view
 - external, not internal, perspective
 - specifics have their place only when user requires it (such as if algorithm is only potential view)

Requirements specify what is to be provided NOT how it is to be provided Topic 6 Requirements

ICS 121 -

10

Common Problems

Incompleteness

- customer may be unavailable or inaccessible
- customer asks for too little
- customer doesn't think of everything
- the world changes
- (sometimes incompleteness is okay)

Inconsistency

- customer may be a group that disagrees
- different people may negotiate different parts

• Ambiguity

- customer may be a group where noone sees the whole picture
- difficult to spot ambiguity in large, complex applications

11

Common Problems - 2

Imprecision

- customer may be a group with a different vocabulary
- precision easiest in mature application areas (accounting, numerical analysis)
- precision difficult in new disciplines

Infeasibility

- customer asks for too much
 - no cenceivable algorithm
 - unrealistic requests

Uneveness

- different sources of information
- different people write different parts
- different parts of specification are more difficult than others

12

Caution

- Shortchanging requirements phase
- Emphasizing design
- Substituting test plans for requirements

these are **DEADLY**

to later development

Method-based requirements analysis

ICS 121 -

- Most widely used approach to requirements analysis
 - Depends on the application of some structured methods to understand the system
 - Results are expressed in a set of system models
 - Methods have different emphases: some are focused exclusively on requirements elicitation/analysis, others are very close to design
- Structured methods usually include:
 - Process model (dataflow analysis, control scenario identification)
 - System modelling notations (diagrammatic, form-based, linguistic)
 - Rules applied to the system model
 - Design guidelines
 - Report templates

14

Basic Techniques

- Customer leads while developer learns, organizes, disciplines
 - helps surface ambiguity, inconsistency, incompleteness
- Interviews, investigations, questionnaires
 - state questions before answering them
 - don't let available information prejudice
 - separate concerns
- Develop glossaries to aid communication
- Describe in a (semi-)formal notation (possibly just formatted)
- Hierarchical decomposition
- System modeling (Dataflow Diagrams, Entity-Relationship Diagrams, Petri nets, State charts, etc.)

Topic 6 Requirements

ICS 121

15

Contents

- Description
- Functionality
- Data
- Environment
- Robustness
- Security
- Safety
- Performance
- Resources

16

Contents (121)

- Title Page
- Summary
- Use Cases
- Deliverables
- Delivery Platform
- Tests

17

Testing: System Test Plan

— ICS 121 –

- Developed as part of requirements analysis and specification
- Basic goal is to test behavior of each specified software feature
- Non-functional testing of other behavioral features, qualities stated in requirements specification
 - load/stress testing
 - performance testing
 - reliability testing
 - robustness/recovery testing
 - storage testing
 - configuration testing

- security testing
- safety testing
- real-time response testing
- documentation testing
- usability testing
- compatibility testing
- installability testing

Testing: Acceptance Test Plan

ICS 121 -

18

 An operational way of determining consistency between the requirements document and the delivered system

> If the system passes the tests demanded by this plan, then the user has *less* basis for complaint

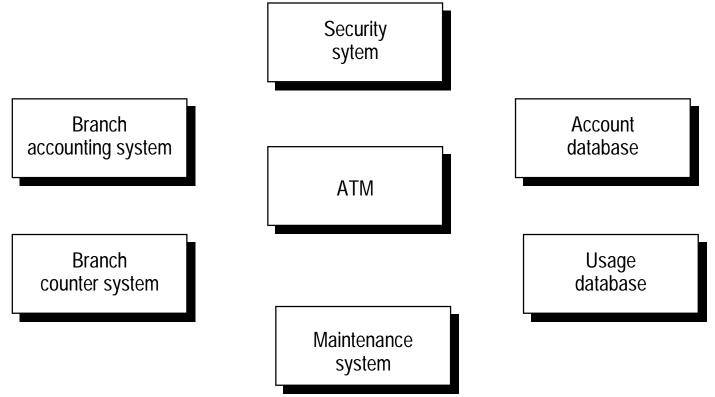
• Develop a plan for conducting tests to examine:

- functional requirements
- non-functional constraints
- subsets

19

System Contexts

- Early in the analysis process, the boundaries of the system have to be defined
- Example:



System Models

ICS 121 -

- A system model is an *abstract* description of the system to be developed
- Particular requirements analysis methods choose a set of system models as part of the method
 - Different system models contribute in different ways to the understanding of the system (there is no ideal system model, nor is there an ideal method to develop such models !)
- Different system models are based on different approaches to abstraction (functional, data)
- Typical kinds of system models:
 - data-processing model
 - composition model
 - classification model
 - stimulus-response model

21

System Models - 2

- Widely used system models:
 - Data-flow models:
 - Show how data is processed by a system
 - Data-flow models are basic system models of Structured Systems Analysis [DeMarco,1978]
 - Semantic data models:
 - Identify the data entities, their attributes, and relationships between them
 - Examples: Entity-Relationship Modeling [Chen,1976] SDM [Hammer/McLeod,1981] RM/T (extension of the relational model) [Codd,1979]
 - Object models:
 - Represent data and its processing (together with structure of the data)
 - Various notations: [Booch,1994]

[Coad/Yourdon,1990] [Rumbaugh et al.,1991] [Coleman et al.,1994] [Fowler et al. 1997]

Requirements Specification

- Structured natural language
 - Extended, more detailed form of textual requirements definition
 - Advantage:
 - Uses expressiveness and understandability of natural language
 - Problems:
 - Inherent ambiguity of natural language
 - Requirements are not partitioned effectively by the language itself (it's difficult to find related requirements)
 - Example: Usage of standard forms

Function	Add node
Description	Adds a node to an existing design. The user selects the type of node, and its position. []
Inputs []	Node type, Node position, Design identifier



Requirements Specification - 2

ICS 121 -

23

- Requirements/Program description languages
 - A PDL is a language derived from a programming language (e.g. Ada). It may contain additional, more abstract constructs to increase its expressive power
 - Various special-purpose requirements specification languages have been designed, e.g. PSL/PSA [Teichrow/Hershey,1977], RSL [Alford,1977]

```
procedure ATM is
begin
  loop
   Get card (Acc no, PIN, Valid card);
   if Valid card then
     Validate PIN (PIN, Valid PIN);
    if Valid PIN then
     Get account (Acc_no, Balance); Get_service (Service);
     while a service is selected loop
        Deliver selected service; Get service (Service);
     end loop;
     Return card;
    endif:
   endif:
 end loop;
end ATM:
```

Example: A PDL description of ATM operation

Requirements Specification - 3



24

- Semi-formal/Graphical notations
 - Graphical notations have a loose semantics associated with the structure
 - Widely used, e.g. SADT [Ross,1977], SSA [DeMarco,1978]
 [Gane/Sarsen,1979] [Yourdon/Constantine,1979]

Formal/Mathematical notations

- Formal specifications base on a formal semantics (mathematical concept)
- Specifications are unambiguous (reduce the arguments between customer and contractor about system functionality)
- Difficult to understand for customer
- Examples: Finite State Machines, Petri Nets [Peterson,1977], Algebraic Specifications, Z [Hayes,1987], VDM [Jones,1980]

Prototyping

• Mockup of software product

- explanation to user
- technical exploration
- specification development and assessment

Addresses problems of understanding user needs

- adequacy of user services
- usability of user interface
- incomplete and/or inconsistent requirements specification
- system feasibility
- analysis of alternative design decisions

Means of Requirements Acquisition

26

Prototyping Techniques

• Executable specification languages

- Animation of a formal system specification to provide a system prototype
- Problems:
 - GUI cannot be prototyped
 - Executable system usually slow and inefficient
 - Executable specifications only test functional requirements
- Very high level languages
 - Programming languages which include powerful data management facilities (simplifies program/prototype development)
 - Examples: Lisp, Prolog, Smalltalk, APL
- Fourth-generation languages
 - Powerful languages, especially in the business system domain
 - Examples: Database Query Languages (including report generator, etc.)