# King Fahd University of Petroleum and Minerals

# **Electrical Engineering Department**

## EE 400, Experiment # 7

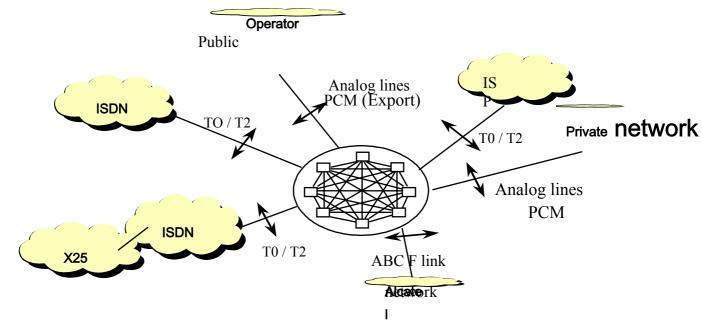
# Intersystem Links - A visit to KFUPM Voice Network

**Objectives:** After this experiment, the students should be able identify different types of voice and data network links.

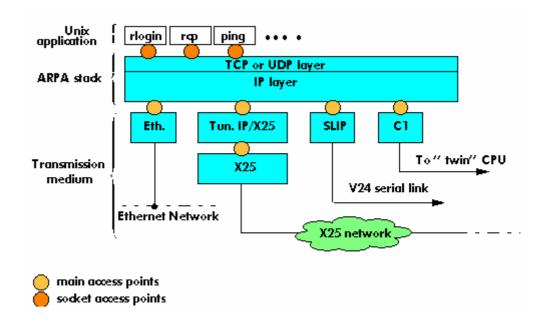
#### External networks and interfaces

### Type of private voice networks:

- 1. Homogenous (ABC-F2 or E1 protocol)
- 2. Alcatel Hetrogeneous (ABC F1 protcol)
- 3. Hetrogenous (QSIG protocol)

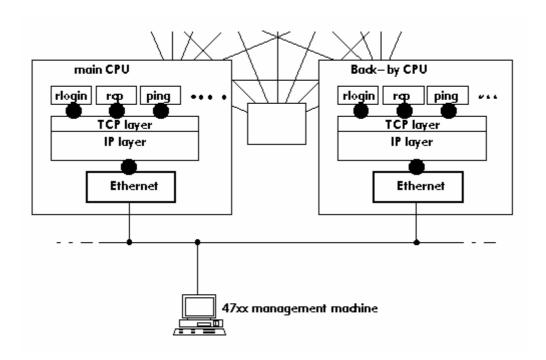


The IP facilities use the following transmission media: - Ethernet network - X25 network - V24 serial links - Inter ACT link.



#### 1. ETHERNET INTERFACE

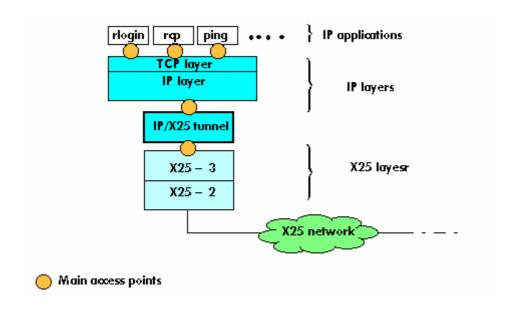
The Ethernet interface enables the PABX to be connected to an Ethernet network.



#### 2. IP/X25 TUNNEL INTERFACE

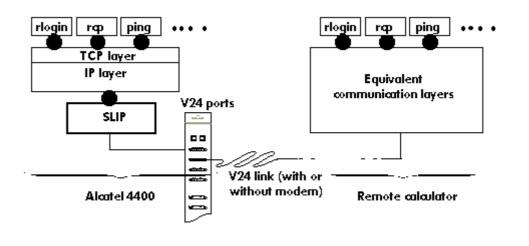
The tunnel enables the internal X25 network between the PABXs to act as a communications medium. The function of the IP/X25 tunnel is to transform the datagrams which leave the IP layer into X25 packets. The IP/X25 tunnel also controls the transforming of the off-line IP protocol into on-line X25 protocol. For this, it establishes and releases the X25 connections.

The IP/X25 tunnel only works on ABC links.



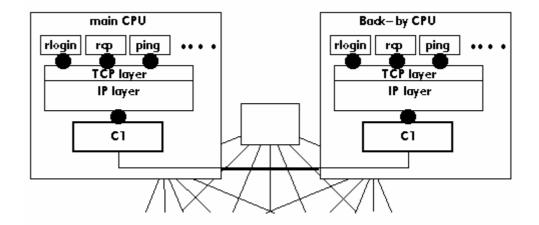
#### 3. SERIAL LINK

The management equipment or other equipment of the PABX may be connected by a V24 type serial link. For this mode of communication, two protocols are suggested: the SLIP protocol and the PPP protocol




#### 4 C1 Link

The C1 link allows the master and slave CPU to communicate with each other via the ACT.



**UA link** The terminal adapters (TA) and dedicated sets are connected to the system via this UA link, which carries 4 x 64Kbit/s channels (3 B channels and one signaling channel). It is used to multiplex voice and data on the same physical link. The UA link presents a 125 micro second frame with the following format:



For example, in the case of a V24 terminal connected behind a UA set, the multiplexing is carried out as follows: - the SIG channel carries the UA signaling exchanged between the set and system, - one B channel carries voice, - one B channel carries the V24 terminal data.

#### **ISDN** interfaces ACT boards

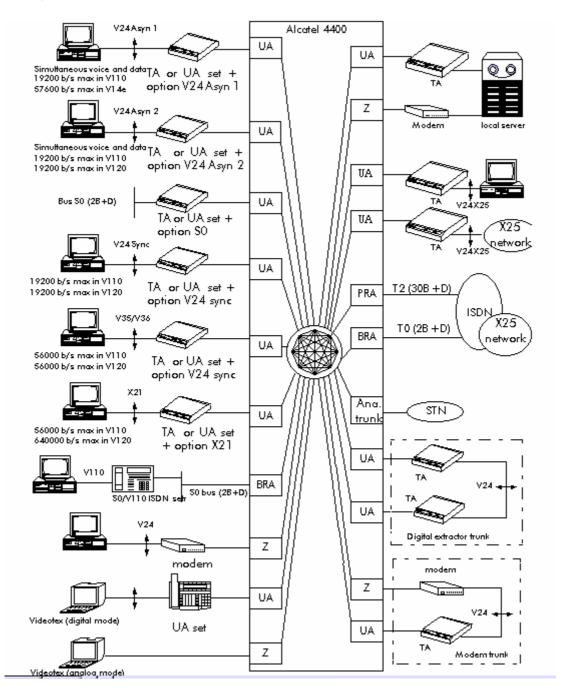
The ISDN boards that can be connected on the ACT backplane are of the following types: - --

**BRA** board offering 8 E0 bus interfaces

**PRA** board offering 1 E1 interface.

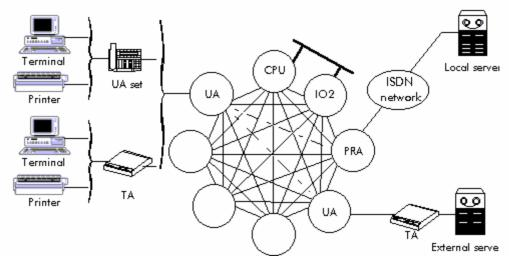
BPRA board offering 1 E1 interface and 3 E0 bus interfaces

**Terminal connection** This takes place using interfaces behind the UA set or TA adapters: - asynchronous V24 interface, - synchronous V24/V35/V36 interface, - X21 interface, - S0 interface.



#### Analog - analog connectivity Callers modem CPU Switched netwoi Analog set 102 Local server or dedicated link/ ana. modem Terminal trunk V24 Printer modem QQ modem Remote serve Facsimile Analog - digital connectivity Switched Callers Called part CPU 7**=**1 ana 102 99 Analog set TΑ Ζ modem Terminal V24 Printer modem Ζ Facsimilie Digital - analog connectivity modem CPU UA Switched network Terminal or leased link Ζ Terminal Ana. Trunk Z modem External servi

**Digital - digital connectivity** 



### Configuration of Inter-system links (E1/T2):

- PCM link is E1 link (uses PCM boards)
- ABC link is special link for inter-node connection (uses PRA boards)
- T2 is ISDN link used for public network connection (uses PRA board) Time slot 0 is used for alarms, Time slot 16 is used for signaling.

### ABC Link management (Inter node links):

- PRA coupler management
- Link configuration
- Channel assignments
- IP/X25 Tunnel management

#### ABC Trunk Group management (Links b/w heterogeneous systems):

- Trunk group creation
- Coupler management

#### **QSIG Protocol:**

QSIG is a modern, powerful and intelligent inter-PINX (Private Integrated services Network Exchange) signaling system designed specifically to meet the requirements for sophisticated communications services. It provides:

- a platform for future development supported by international standards organizations:
- a harmonized method for interconnecting multi-vendor equipment;
- a mechanism for manufacturers to provide innovative features within a heterogeneous environment;
- a flexible and cost efficient method of linking PINX equipment;